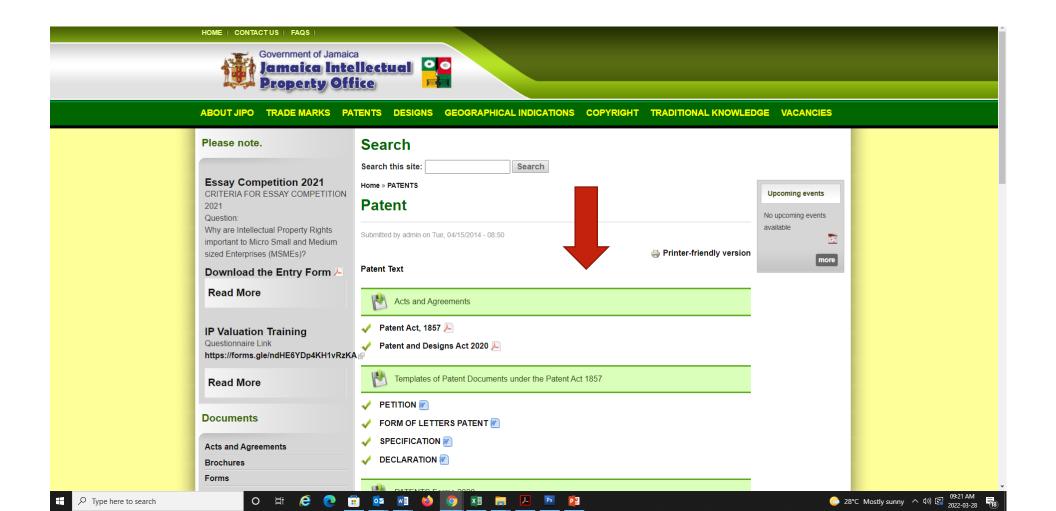


DEMONSTRATION ON THE COMPLETION OF THE NEW APPLICATION FORMS





HOME CONTACT US FAQS	
Government of Jamaica Jamaica Inte Property Off	ice
ABOUT JIPO TRADE MARKS PA	TENTS DESIGNS GEOGRAPHICAL INDICATIONS COPYRIGHT TRADITIONAL KNOWLEDGE VACANCIES
Essay Competition 2021 CRITERIA FOR ESSAY COMPETITIC	atent and Designs Act J20 atent Act 1857 bout Patents atent Documents mation below. We sincerely apologise for the inconvenience.
Download the Entry Form /= Read More	JIPO Jamaica Intellectual Property Office
IP Valuation Training Questionnaire Link https://forms.gle/ndHE6YDp4KH1vRzKA	Dear Valued Customers, Please be advised that the fees payable to JIPO for trade mark services are
Read More	scheduled to be increased by virtue of the Trade Marks (Amendment) Rules, 2022.
Documents	However, please note the following: 1. the new fees will only be applicable sixty (60) days after the publication of the Trade Marks (Amendment) Rules, 2022;
Acts and Agreements	2. the new fees will only be applicable to applications and requests made after the sixty (60) day period; and
Brochures Forms	3. applications for the registration of trade marks filed within the sixty-day period will be subject to the increased publication and registration fees upon acceptance.



Forms		
Links	PATENTS Forms 2020	
Government Entities	Application for a Patent.	
International Entities	✓ [Patent Form - 2]) [Patent Form - 2]	
Local Entities	Subsequent Declaration of Right of Priority.	
Development Bank of Jamaica. 🖓	✓ [Patent Form - 3] //	
IPLawBrochure 🔎 🖉	•••	
JIPO Digital Journals	Translation Form.	
Open Hours	✓ [Patent Form - 4] № Information on a Foreign Patent Application.	
Monday to Thursday : Work from Home	✓ [Patent Form - 5] 🔎	
(please see the Covid-19 notice)	Notice of Opposition to the Register.	
Friday Work from Home (please see the	V [Patent Form - 6] 🔎	
Covid-19 notice)	Application to Amend a Patent or Utility Model or Application therefor.	
We are closed on Saturdays and Sundays,	V [Patent Form - 7] 🔎	
but you may email us at	Request for Search and Substantive Examination.	
info@jipo.gov.jm ⊠⊠	🗸 [Patent Form - 8] 🔎	
	Payment of Annual Fee.	
Contact	🗸 [Patent Form - 9] 🔎	
18 Trafalgar Road, Kingston 10,	Application for Revocation.	
JAMAICA	🗸 [Patent Form - 10] 🔎	
Telephone: 876 946 1300, 876 618- 1681, 876 618-1682, 876 946-	Application to Register a Utility Model.	
0789, 876 946-9216	✓ [Patent Form - 11] 🔎	
Fax: 876 927-6744	Application to Convert a Patent Application to a Utility Model. Application or Utility Model Application to a Patent Application.	
Quality Policy	✓ [Patent Form - 16] 🔎	

T 📮 🖉 🥖 Adobe Acrobat Patent Form 1 C/ ± 🖨 Q Open in desktop app Tools The Patents and Designs Act, 2020 [No.] 79 Tools FIRST SCHEDULE (Section 10) Sign in to access all tools with your Acrobat Pro DC subscription PATENTS AND DESIGNS ACT Using these tools uploads your file to FORM 1 Adobe Document Cloud. Application for a Patent ✓ Convert PDF to Word Application number: PDF to JPG PDF to Excel 1. Your reference (optional): PDF to PPT Compress PDF 2. Full name, telephone, mailing and email address of the applicant or of Convert to PDF each patent applicant (underline all surnames) nationality and TRN: Title of the invention: 3 ✓ Edit Merge PDFs 4. State the inventor or joint inventors of the invention or inventions: Reorder Pages Rotate Pages 5. Name of your agent (if applicable) and address for service including email 🔒 Delete Pages address to which all correspondence shall be sent: Split PDF 6. Priority declaration: ✓ Sign & Protect Are you cl $\bigcirc \bigcirc 1$ / 2 $\bigcirc \bigcirc \bigcirc | \blacksquare] \square | C | = 1$ ht applications? 🛴 Fill & Sign 📮 (If so, please give details of the application(s)): Request signatures 09:25 AM P Type here to search o 🛱 🥭 0 w x 🛛 🧮 Ps P 🜔 28°C Mostly sunny ヘ 切) 🖾 2005 Ŧ

Section 1

You can either leave this space blank or enter any reference you would like us to quote on our letters to you.

Adobe Acrobat Patent Form 1	T 📮 🛃 🖉	🎲 🛃 🖨 🔍 Open in desktop app 🔡 Tools 🚥
Section 2: Applicants Details	The Patents and Designs Act, 2020 [No.] 79	Tools ×
• Enter the full name, address and postcode of the person applying, underlining the surname.	FIRST SCHEDULE (Section 10) PATENTS AND DESIGNS ACT FORM 1 Application for a Patent	Sign in to access all tools with your Acrobat Pro DC subscription Using these tools uploads your file to Adobe Document Cloud.
 If there is more than one applicant, please give details for every applicant, continuing on a separate sheet of paper if necessary. 	 Application number: 1. Your reference (optional): 2. Full name, telephone, mailing and email address of the applicant or of each patent applicant (underline all surnames) nationality and TRN: 3. Title of the invention: 	 PDF to Word PDF to JPG PDF to Excel PDF to PPT Compress PDF Convert to PDF ✓ Edit
If the applicant is a company, enter the country of incorporation.	 4. State the inventor or joint inventors of the invention or inventions: 5. Name of your agent (if applicable) and address for service including email address to which all correspondence shall be sent: 6. Priority declaration: Are you cl	Merge PDFs Reorder Pages Rotate Pages Delete Pages Split PDF V Sign & Protect Fill & Sign □
Type here to search	(If so, please give details of the application(s)):	

Section 3: Title of the Invention

Adobe Acrobat

E

Please write the title of your invention here.

Patent Form 1		T 📮 🖉 🖉 🕞 🕹	G Q Ope	en in desktop app
		The Patents and Designs Act, 2020 [No.] 79	•	Tools ×
		FIRST SCHEDULE (Section 10) PATENTS AND DESIGNS ACT		Sign in to access all tools with your Acrobat Pro DC subscription
		Form 1		Using these tools uploads your file to Adobe Document Cloud.
ention		Application for a Patent		✓ Convert
		Application number:		PDF to Word
our				PDF to JPG
		1. Your reference (optional):		PDF to Excel
				PDF to PPT
		2. Full name, telephone, mailing and email address of the applicant or of each patent applicant (underline all surnames) nationality and TRN:		Compress PDF
		3. Title of the invention:		✓ Edit Control → Control
		4. State the inventor or joint inventors of the invention or inventions:	s	Reorder Pages
		 Name of your agent (if applicable) and address for service including email address to which all correspondence shall be sent: 		Delete Pages
		6. Priority declaration:		✓ Sign & Protect
		Are you claiming priority from one or more earlier-filed patent applications? (If so, please give details of the application(s)):		🖉 Fill & Sign 📮
to search	O Ħ	🥭 💽 🗄 🔯 🝓 🧑 🖬 🚍 🔼 🖻 😰	C 29°C Most	ily sunny ^ (가) 🕼 09:58 AM 2022-03-28 🛃

Section 4: Applicants Details

If there is more than one applicant, please give details for every applicant, continuing on a separate sheet of paper if necessary.

Adobe Acro

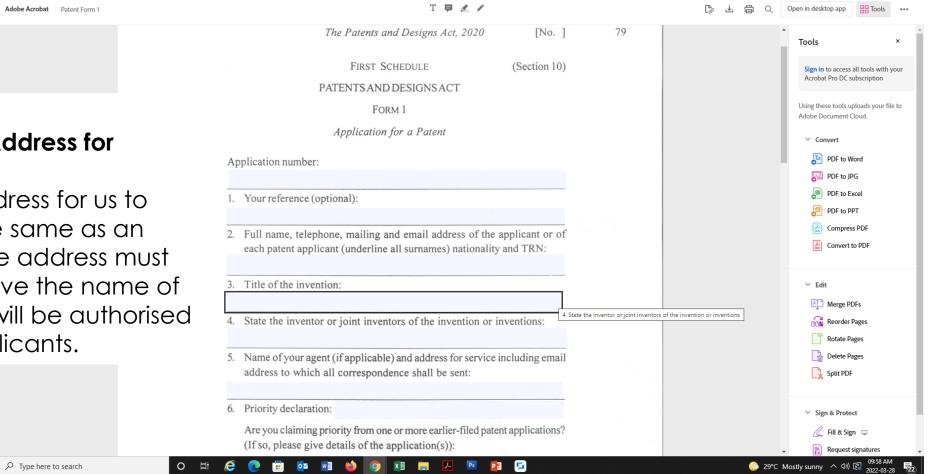
Patent Form 1	T 📮 🗶 🖉	🎲 🛃 🖨 🔍 Open in desktop app
	The Patents and Designs Act, 2020 [No.] 79	Tools ×
	FIRST SCHEDULE (Section 10)	Sign in to access all tools with your Acrobat Pro DC subscription
	PATENTS AND DESIGNS ACT	
	Form 1	Using these tools uploads your file to Adobe Document Cloud.
etails	Application for a Patent	✓ Convert
	Application number:	PDF to Word
		PDF to JPG
etails for	1. Your reference (optional):	PDF to Excel
		PDF to PPT
ing on a	2. Full name, telephone, mailing and email address of the applicant or of	Compress PDF
[·] if	each patent applicant (underline all surnames) nationality and TRN:	Convert to PDF
	3. Title of the invention:	✓ Edit
	5. The of the invention:	Cart Merge PDFs
	4. State the inventor or joint inventors of the invention or inventions:	• • •
		Rotate Pages
	5. Name of your agent (if applicable) and address for service including email	Delete Pages
	address to which all correspondence shall be sent:	Split PDF
	6. Priority declaration:	✓ Sign & Protect
	Are you claiming priority from one or more earlier-filed patent applications?	🦾 Fill & Sign 📮
	(If so, please give details of the application(s)):	Request signatures
ere to search	o # @ <u>@ @ @ @ @ @ @ M </u> <u> @ @ </u>	🌔 29°C Mostly sunny ヘ (4)) 🕼 05:36 AM 🧟

Section 5: Agent and Address for Service

You must supply an address for us to write to. This can be the same as an applicant's address. The address must be in Jamaica, If you give the name of an agent, that person will be authorised to act for all of the applicants.

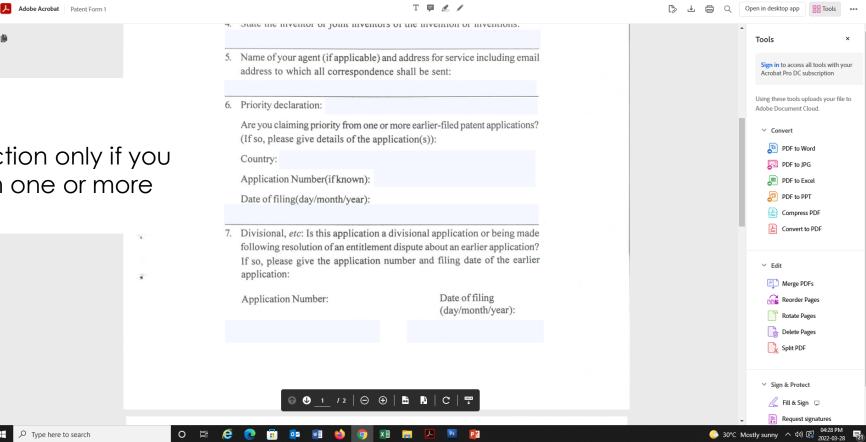
Type here to search

2.



Section 6: Priority

You need to fill in this section only if you are claiming priority from one or more previous applications.



Section 7:

You should only fill in this section if you are fling a divisional application - this can happen if you have already fled an application which includes more than one invention

Adobe Acrobat

ent Form 1		T 📮 🖉 /	🎲 🛃 🖨 🔍 Open in desktop app 🔡 Tools 🚥
		address to which all correspondence shall be sent:	Tools ×
		6. Priority declaration:	Sign in to access all tools with your
		Are you claiming priority from one or more earlier-filed patent applications? (If so, please give details of the application(s)):	Acrobat Pro DC subscription Using these tools uploads your file to
		Country:	Adobe Document Cloud.
		Application Number(if known):	✓ Convert
)U		Date of filing(day/month/year):	DDF to Word
S			DPF to JPG
ა	x.	7. Divisional, etc: Is this application a divisional application or being made	PDF to Excel
d an		following resolution of an entitlement dispute about an earlier application? If so, please give the application number and filing date of the earlier	Compress PDF
n	7	application:	Convert to PDF
		Application Number: Date of filing (day/month/year):	✓ Edit
			Merge PDFs
			Reorder Pages
			Rotate Pages
			Delete Pages
			Spirper
			✓ Sign & Protect
			🦾 Fill & Sign 📮
		No. 1 The Patents and Designs Act. 2020	Request signatures
arch	O 🛱	ê 💽 🧰 💁 ڬ 🧕 🗷 🚍 🖳 🖳 📴	💪 30°C Mostly sunny \land पेश) 🚱 2022-03-28 👼

Adobe Acrobat Patent Form 1	T 📮 💪 🖌	P₂ L □ Q Open in desktop app Tools
B	80 [No.] The Patents and Designs Act, 2020	Tools × Sign in to access all tools with your Acrobat Pro DC subscription
oplicants and entor, you first question.	 8. Inventorship (inventors must be individuals not companies): (Please tick the appropriate boxes) Are all the applicants named above also inventors? YES NO If yes, are there any other inventors? YES NO 9. Please enter— Continuation sheets of this form: The number of pages for each item, accompanying this form: Description: 	Using these tools uploads your file to Adobe Document Cloud. Convert PDF to Word PDF to JPG PDF to Excel PDF to PPT Compress PDF Convert to PDF
	Claim(s): Abstract: Drawing(s): If you are not filing a description, please give details of the previous application you seek to rely on: Country: Application: Date of filing (day/month/year): 0. If you are also ming any of the following, state now many against each	 ✓ Edit Merge PDFs Reorder Pages Possibility PDF Sign & Protect ✓ Sign & Protect ✓ Fill & Sign □ Paguagt signatures

🖬 📻 🖊 📴 🔯

30°C Mostly sunny

Section 8: Inventorship

If there are one or more applicants and each of them is also an inventor, you should answer "Yes" to the first question.

Type here to search

o 🖬 🥭

🕢 💼

Section 9: Documents Included

Enter the number of pages for eac type of document you are sending

Adobe Acrobat Patent Form 1	T 쿠 🗶 🖉	C> ± 🖨 <	Open in desktop app
	If yes, are there any other inventors? YES NO	æ	Tools ×
	9. Please enter—		Sign in to access all tools with your
	Continuation sheets of this form:	x	Acrobat Pro DC subscription
al	The number of pages for each item, accompanying this form:		Using these tools uploads your file to
d	Description:		Adobe Document Cloud.
each	Claim(s):		✓ Convert
	Abstract:		PDF to Word
nding.	Drawing(s):		PDF to JPG
U	If you are not filing a description, please give details of the previous		PDF to Excel
	application you seek to rely on:		PDF to PPT
	Country:		Compress PDF
	Application:		Convert to PDF
	Date of filing (day/month/year):		
	10. If you are also filing any of the following, state how many against each		✓ Edit
	item:		Merge PDFs
	(a) priority documents—		Book Reorder Pages
	(b) declaration of inventorship and statement of right to grant		Rotate Pages
	of a patent—		Delete Pages
	(c) request for search—		Split PDF
	(d) any other documents (please specify):		
		7	✓ Sign & Protect
	11. I/Wer 🕶 🔍 _ / 2 ⊖ ⊕ 🖿 🖪 C ᅖ application:		🦾 Fill & Sign 📮
			Request signatures
O Type here to search	o 🛱 🥭 💽 🛱 🔯 👹 🖕 🧕 🖬 🛤 🔼 🖻 📴	🦾 30°C	Mostly sunny へ (い) 🕼 04:48 PM 🛃

Section 10: Documents Included

If you give details of a previous application instead of fling a description, you will not be able to add information to what was originally included in that application.

Adobe Acrobat Patent Form 1

Type here to search

	T 📮 🛃 /	P₂ ⊥ □ Q Open in desktop app □ Tools
	If yes, are there any other inventors? YES NO	Tools ×
	9. Please enter—	Sign in to access all tools with your
	Continuation sheets of this form:	Acrobat Pro DC subscription
	The number of pages for each item, accompanying this form:	Using these tools uploads your file to
	Description:	Adobe Document Cloud.
	Claim(s):	✓ Convert
	Abstract:	PDF to Word
	Drawing(s):	PDF to JPG
	If you are not filing a description, please give details of the previous	PDF to Excel
	application you seek to rely on:	PDF to PPT
	Country:	Compress PDF
	Application:	Convert to PDF
	Date of filing (day/month/year):	
	 10. If you are also filing any of the following, state how many against each item: (a) priority documents— (b) declaration of inventorship and statement of right to grant of a patent— (c) request for sourch 	 ✓ Edit ☑ Merge PDFs ☑ Reorder Pages ☑ Rotate Pages ☑ Delete Pages ☑ Split PDF
	(c) request for search—(d) any other documents (please specify):	✓ Sign & Protect
	11. I/We T $\bigcirc \bigcirc 2$ / 2 $ \bigcirc \bigcirc \blacksquare \blacksquare \bigcirc = $ application:	🖉 Fill & Sign 🗔
0	# 2 2 1 1 1 1 1 1 1 1 1 1 1 1 1 1 1 1 1	ن المراجع من المراجع من مراجع من المراجع من الم

Adobe Acrobat Patent Form 1	T 🖗 🖉 🖉		P₂ L □ Open in desktop app III Tools •
li i	If you are not filing a description, please give details o application you seek to rely on:	of the previous	Tools ×
	Country:		Sign in to access all tools with your
	Application:		Acrobat Pro DC subscription
	Date of filing (day/month/year):		Using these tools uploads your file to
ent (if any) must	 10. If you are also filing any of the following, state how man item: (a) priority documents— (b) declaration of inventorship and statement of of a patent— (c) request for search— (d) any other documents (please specify): 11. I/We request the grant of a patent on the basis of this a 	of right to grant	Adobe Document Cloud. Convert PDF to Word PDF to JPG PDF to PPT Compress PDF Convert to PDF
			✓ Edit
	Signature(s):	Date:	문다 Merge PDFs
	Note: Information on how to fill in this form is available from on our website at www.jipo.gov.jm.	the Office and	Reorder Pages Reorder Pages Delete Pages Lago Split PDF
	∂ (] <u>2</u> / 2 ⊖ ⊕ b () c ,		✓ Sign & Protect

Section 11: Signature

All applicants or the agent (if any) must sign the form.

THE SPECIFICATION

- A discussion of the **PRIOR ART** this is basically the **BACKGROUND** information to the invention and should give a statement of the problem to be solved.
- **Object** of the Invention benefits that the invention will provide.
- **Detailed** elaboration of all aspects of the intention
- Summary solution to the problem that the invention will provide
- Claims this is a distinct part of what the invention is. It contains in a condensed form, the description of the rights of the inventor which are to be projected.

THE SPECIFICATION

- Patent Specification <u>must disclose</u> the invention
- Contain all the technical information required to enable a "person skilled in the art" to put the invention into practice; and
- To enable the reader to understand the **contribution** to the art which the inventor has made.

Section 1:

• You need to fill out this document if you are claiming priority from one or more previous applications.

j**i**li

Type here to search

• You will need your Priority Right Documents

		loois
	The Patents and Designs Act, 2020 [No.] 81	Sign in to access all tools with your Acrobat Pro DC subscription
	FIRST SCHEDULE (Section 12(2)) FORM 2 Subsequent Declaration of Right of Priority	Using these tools uploads your file to Adobe Document Cloud.
	Please read notes below this form before completing	✓ Convert
	1. Your reference:	PDF to Word
-	2. Patent Application/Utility Model Application /Design Application number:	R PDF to JPG
		PDF to Excel
	Full name(s) of the applicant(s):	PDF to PPT
	4. Details of the earlier application upon which right of priority is based:	Compress PDF
	Date of filing (day/month/year):	Convert to PDF
	Priority date:	
	Country: Application number:	✓ Edit
		E Merge PDFs
	5. Signature(s): Date:	Beorder Pages
	 Name, mailing and e-mail address, telephone, fax or mobile number (if any) of applicant(s) or agent filing this form: 	Rotate Pages
	(comp) - allocando) - allocation and and comp	Delete Pages
	Notes:	Split PDF
	A. This form shall be used to make a request for a subsequent declaration of right of priority under the Patents and Designs Act after an application for registration has been filed.	✓ Sign & Protect
		Sign Q Fill & Sign Q
×	C. You may either type or write your answers in capital letters using black	→ Request signatures
H ၉ 💽	ink. 🛱 💀 📲 🤲 🌍 🗷 📻 🔼 🖻 🈰	Control C

PRIORITY RIGHT

- The priority right provides anyone who has filed a first patent application (or a utility model application) in a country (in which the Convention is in force) the right to wait for a period of a maximum of twelve months (12) until he files applications for the same invention in other countries.
- Priority documents include a declaration of priority and at least one priority document. To claim priority, certain minimum requirements must be met: The subsequent application must be filed within one year of the first filing date (known as the priority date).

Adobe Acrobat Patent Form 3	T 📮 🖉 🖊	🎲 🛃 🛱 📿 Open in desktop app
		Tools
	82 [No.] The Patents and Designs Act, 2020 FIRST SCHEDULE (Sections 12(4)(b)(i) and	Sign in to access a Acrobat Pro DC su
	FORM 3 Translation Form	Using these tools up Adobe Document C
	Please read notes below this form before completing	✓ Convert
	1. Your reference:	PDF to W
Section 1:	2. Local application or registration number:	PDF to JP
	 Foreign application or registration number or publication number of application: 	DF to Ex
You need to fill in this document if you	4. Full name of the foreign applicant or proprietor:	Compress
are.	5. What kind of translated document listed at note C are you sending with this form?(<i>Answer by writing (i) or (ii)</i>):	Convert b
	6. Date of the foreign grant or amendment:	
	7. Address for Service (incl. email address):	✓ Edit
	 Do you want the address for service recorded on the Register to replace the address for service currently on the Register? (If so then write 'YES'): 	C Merge PC
	9.	Rotate Pa
	Signature(s): Date:	Delete Pa
	 Name, e-mail address, telephone, fax and or mobile number, if any, of a contact point for the applicant: 	Split PDF
	Notes A. If you need help in filling out this form or have any questions, please	
	contact the Office at (876) 946-1300 or send an email to index in preserving.	✓ Sign & Protec
	B Tou may either type of write your answers in capital letters using black $\bigcirc \bigcirc \bigcirc 1 / 1 \bigcirc \bigcirc \boxdot \boxdot \boxdot \bigcirc \bigcirc]$	🖉 Fill & Sigr
	(i) a translation into English under section 12(3)(b); or	🗸 🛐 Request s
↔ Type here to search	O 🛱 🥭 🔁 🛱 🔯 📲 🍅 🥥 💵 🧱 🔼 📴 😰	🥭 29°C Mostly sunny \land प%)

Adobe Acrobat Patent Form 4	T 📮 🖉 🥒	🎲 🛃 🛱 Q. Open in desktop app 🔡 Tools 🚥		
4		Tools ×		
	The Patents and Designs Act, 2020 [No.] 83	Sign in to access all tools with your Acrobat Pro DC subscription		
	FIRST SCHEDULE (Section 13(2)) FORM 4	Using these tools uploads your file to Adobe Document Cloud.		
	гокм 4 Information on a Foreign Patent Application	✓ Convert		
	Please read the notes below this form before completing	PDF to Word		
	1. Your reference:	S PDF to JPG		
a de auma ant if vau		PDF to Excel		
s document if you	2. Local patent application/registration number:	PDF to PPT		
	Foreign patent application/registration number or publication number of application:	Compress PDF		
	4. Full name of the proprietor of the foreign patent:	Giventorbi		
	5. Mailing and email address for service:	✓ Edit		
	6. The particular information being submitted:	Merge PDFs		
	The following documents are attached: (please list documents including but not limited to section 13(2)(a), (b), (c), and (d)):	Rotate Pages		
		Delete Pages		
		Split PDF		
	Signature(s): Date:	✓ Sign & Protect		
		🔏 Fill & Sign 📮		
	A. If you need help in filling out this form or you have any questions, please	🗸 🖹 Request signatures .		
Image: P Type here to search O	lê 💽 🧰 🐏 🧐 💴 🥅 🔛 📴	🌔 29°C Mostly sunny 🥎 🖓 🕼 2022-03-28 🛃		

Section 1:

You need to fill in this document if you are.

Add	Debe Acrobat Patent Form 10	T 🖗 🖉 /	C₂ ⊥ ☐ Q Open in desktop app 📴 Tools •••
		92 [No.] The Patents and Designs Act, 2020 FIRST SCHEDULE (Section 75) FORM 10 Application to Register a Utility Model	Tools × Tools vith your Acrobat Pro DC subscription Using these tools uploads your file to Adobe Document Cloud.
You need to fill in this do are.	document if you	Application number: 1. Your reference (optional): 2. Full name, telephone, mailing and email address of the applicant or of each applicant (underline all surnames) nationality and TRN: 3. Title of the invention: 4. State the inventor or joint inventors of the invention or inventions: 5. Name of your agent (if applicable) and Address for service including email address to which all correspondence shall be sent: 6. Priority declaration: Are you claiming priority from one or more earlier-filed applications? (If so, please give details of the application(s)): Country: Application Number (if known): Date of filing (day/month/year):	 Convert PDF to Word PDF to JPG PDF to Excel PDF to PPT Compress PDF Convert to PDF Convert to PDF Convert to PDF ✓ Edit Merge PDFs Reorder Pages Notate Pages
■ ∧	Type here to search O 日	 7. Divisional, etc: Is this application a divisional application or being made following resolution of an entitlement dispute about an earlier application? If so, please give the application number and filing date of the earlier application: Application Number: Date of filing (day/month/year): 8. Inventorship (inventors must be individuals not companies): (Please tick the appropriate boxes) Are all the applicants named above also YES No 	 Notate Pages Delete Pages Split PDF ✓ Sign & Protect ✓ Fill & Sign □ Enequest signatures 29°C Mostly sunny ^ (4) € 0521 PM 2022-03-28 €1

	Adobe Acrobat Patent Form 20		T 🖗 🖉 🖉		Open in desktop app	Tools ••
		5	The Patents and Designs Act, 2020 [No.] 107 FIRST SCHEDULE (Section 116(1)) FORM 20 Request for a Search Please read the notes on the back of this form before completing 1. Your reference:		Tools Sign in to access all Acrobat Pro DC subs Using these tools uplo Adobe Document Clor X Convert	oads your file to
You need to fill in this are requesting a Sea Office.		્યાર કે	2 Is this request for a search in relation to (i) a patent or application for a patent;		 Convert PDF to Worn PDF to JPG PDF to PPT Compress P Convert to I Split PDF Split PDF Sign & Protect Fill & Sign Request sign 	; eel PDF PDF =s ses ses ses
	P Type here to search O III	0	😐 🖷 🔶 🧿 🗵 🚍 🔼 🖭	C 29°C	Mostly sunny へ 🕬 🛐	05:36 PM 2022-03-28

INTELLECTUAL PROPERTY (IP)

If you create it, protect it, earn from it.

If you use it, respect it, pay for it





Thank You for your attention

ANY QUESTIONS



REFERENCES

https://my-jamaican-life.com/tag/jamaican-scientists/